



Gather Your Materials

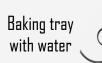








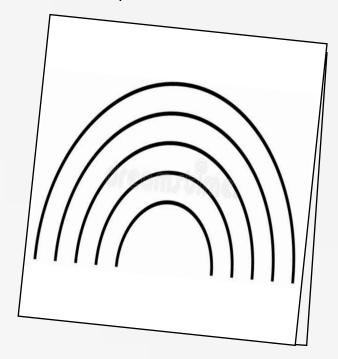






Draw your rainbow

Fold your kitchen roll in half and draw a black rainbow on the front with permanent marker



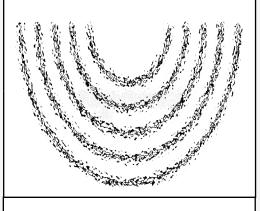


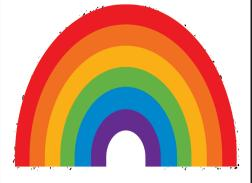
Colour your rainbow

Open the kitchen roll and colour your rainbow inside




Your back rainbow is on the reverse of this side







Close your kitchen roll and place in water



Enjoy this activity? Follow the link to see another secret rainbow

https://www.thebestideasforkids.com/surprise-rainbow-activities/





Send us a picture of your project



Sentinus



SentinusNi



■ Sentinus_ni

